#### 2023 NSRP All Panel Meeting



# The Center for Naval Shipbuilding and Advanced Manufacturing presents the Navy ManTech Project

# S2802 – Advanced Diagram Development and Management

(A collaboration effort between ONR, NSAM, and GDBIW)

PoP May 2019 – January 2023 Sarah Glazier – Bath Iron Works Robert Conley – NSAM

For additional information contact: <a href="https://nsam.ati.org/contact/">https://nsam.ati.org/contact/</a>

# **Agenda**



- Acknowledgements
- Objectives/Goals
- Background
- Benefits
- Technical Approach
- Status/Results
- Conclusions
- Additional Information



# **Acknowledgements**



- Project funding provided by the Office of Naval Research (ONR) Navy ManTech Program
- Navy ManTech program oversight provided by
  - → Paul Huang ONR Program Officer
  - □ Bobby Mashburn Deputy Director

  - → Victoria Dlugokecki Project Technical Representative
- Bath Iron Works
  - → Sarah Glazier Project Manager
  - 7 Jim Strickland Technical Lead



# **Objectives/Goals**



- Develop a standardized and integrated data architecture to store drawing information
- Use the architecture to create intelligent, linked, attributed, and standard products
- Project goals include:

  - Improve First Time Quality: Data will be more easily controlled and pulled from a consolidated data environment, leading to more accurate, higher quality products

# **Objectives/Goals**



- Develop data architecture tools that can be used to integrate automation in the creation and maintenance of "intelligent" 2D electrical drawing products with the goal of ensuring standardization, reduction of effort, and improved quality
- Create the tools that are needed to incorporate data driven diagram creation and presentation
- Demonstrate the capability to interface to various data sets and diagram software tools
- Document diagram configuration management and attribution
- Manage the data rather than managing the representation

### **Background**



- Electrical diagram development and maintenance is done manually through the use of AutoCAD 2D drawings. The electrical diagram drawing components did not have attributes associated with them and there are no specific intelligence or links built into the drawing. Tabular data stored in parts tables or other generated lists were not linked to the objects on the drawings, requiring manual intervention of data sets each time there was a change
- Potential existed to introduce more advanced diagram development and management through the use of "intelligent" 2D electrical drawing products, where drawing components are attributed, and include engineering, design, and planning details within the components description.
- A focus was to develop a standardized and integrated data architecture to store drawing information. The project built from this architecture approach to automatically create intelligent, linked, attributed, and Engineering and Design configuration items and products. Users will manage the processing of the data, rather than the visual presentation of the functional requirements.



# **Benefits/Payoff**



- Reduce Hours Associated with Diagram Development and Management
  - 7 35.8% reduction
- Reduce Hours Associated with Production Rework Cost Avoidance
  - 7 14.8% reduction
- Reduce Hours Associated with Engineering and Design Rework Cost Avoidance
  - 7 28.6% reduction
- Savings Assumptions
  - Engineering and design savings is based on an average of 4 years of nominal change and 1 year of high change work
  - Manufacturing cost avoidance is based on categories of rework associated with incorrect information that flowed from engineering and design to manufacturing
  - Engineering and design cost avoidance is based on categories of rework associated with incorrect information that was caught during the check and validation process
  - Qualitative benefits are not specifically quantified





# **Benefits/Payoff**



- ManTech Investment \$1,815,164
- Implementation Costs \$939,500
  - ⊅ DDG140 first hull of benefit
- Savings \$1,104,875 per year
  - □ 35.8% Reduction Diagram Development and Maintenance
  - 7 14.8% Reduction Production Rework Cost Avoidance
  - 7 28.6% Reduction Engineering and Design Rework Cost Avoidance
- Per Hull Savings (1.1 hulls/year) \$1,004,432
- Five Year Savings \$5,524,375
- ROI = 1.01



# **Technical Approach**



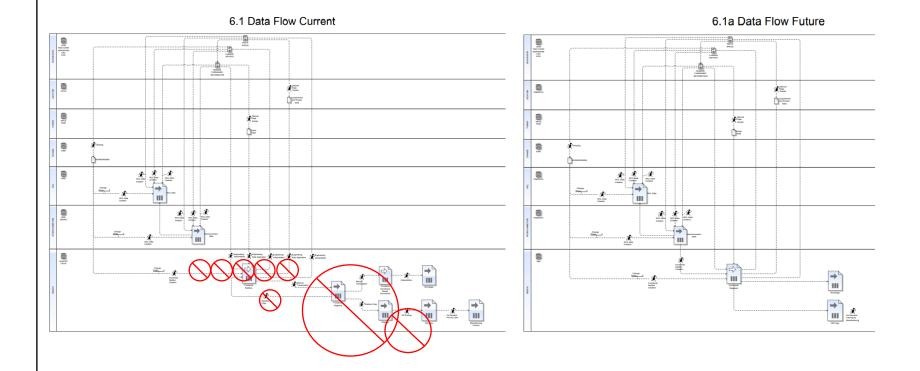
Task	Description
Phase I	Technology Assessment
1	Current State / Future State Process Analysis and Roadmap
2	Vendor Assessment
3	Develop Roadmap
4	Define software architecture, tools and interfaces
5	Phase I Report / Review with Go / No-Go Decision
Phase II	Architecture Design and Development
6	Develop software architecture, tools and interfaces
7	Pilot integrated system architecture with back end interfaces
8	Implementation Plan and final reporting



# Technical Approach: Current State/Future State



- Non-value added manual interactions and intermediate products were removed
- Data flow converted to operate automatically where possible



# Technical Approach: Vendor Analysis



- Over 50 criteria were evaluated across 5 primary interest areas

  - → Customization/ Flexibility

  - → User Experience
  - → Affordability (NRE and Lifecycle)

Summary	
Category	Category - Sub Category
	Design Viewer - <b>Branch</b>
	Design Viewer - <b>Ship Applicability</b>
	Design Viewer - Type/Name/Sheet/Subsheet
	Design Viewer - <b>Archive</b>
	Library Parts Management - <b>Diagram Type</b>
	Library Parts Management - Usage
	Library Parts Management - Attributes
	Library Parts Management - Version Control
	Diagram Management - <b>Diagram Type</b>
	Diagram Management - <b>Borders</b>
	Diagram Management - Custom tables
	Diagram Management - Permission control
Fachualam, 0	Diagram Development Tools - Front Matter Data UI/storage
Technology & Technical Capability	Diagram Development Tools - Automated Front Matter
	Diagram Development Tools - Automated Object creation
	Diagram Development Tools - Automated Attributes
	Diagram Development Tools - Automated Offsheets
	Diagram Development Tools - Smart lines/line tracking/hops
	Data Management - Ship Applicable Data consolidation
	Data Management - Integrated Data Support
	Data Management - Input APIs
	Data Management - Output APIs
	Data Management - Customer Effort/ Maint. & Config
	Release Management - Diagram Version Control
	Release Management - Automated Revision History
	Release Management - Change Support/Branch
	Error Mitigation - Automated Maintenance
	Error Mitigation - Error Reports
	Vendor - Customization
	Vendor - Integration with current Architecture
Customization	Vendor - Integration with PLM
Flexibility	Vendor - Security
	Vendor - Expertise and Partnerships
	Vendor - Support & Maintenance
Customer	Vendor - People/Customer Service
iervice &	Vendor - Vendor Stability
Support	Vendor - Product Stability
συμμοτι	,
	Vendor - Product Support
User	Vendor - Startup Ease of Use/Training
Experience	Vendor - Long Term/Operational Ease of Use
	Vendor - Professional/Complete look & feel
Affordability	Vendor - Cost- Non-Recurring Engineering
NRE &	Vendor - Cost- Customization
.ifeCycle)	Vendor - Cost- Lifecycle/ Support



# Technical Approach Roadmap



Documented high level process for implementing ADDM

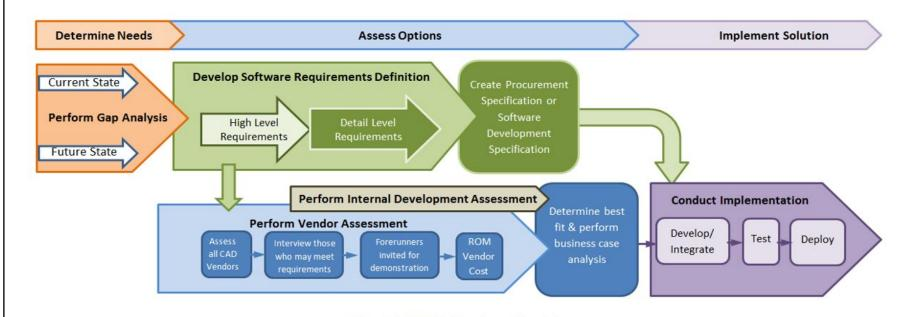
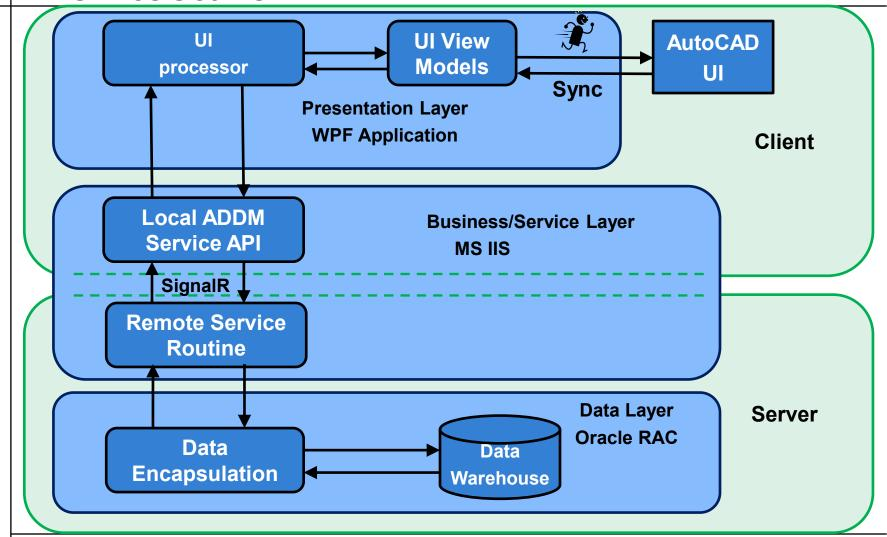


Figure 2-1: ADDM Roadmap Process Flowchart



# Technical Approach: Architecture



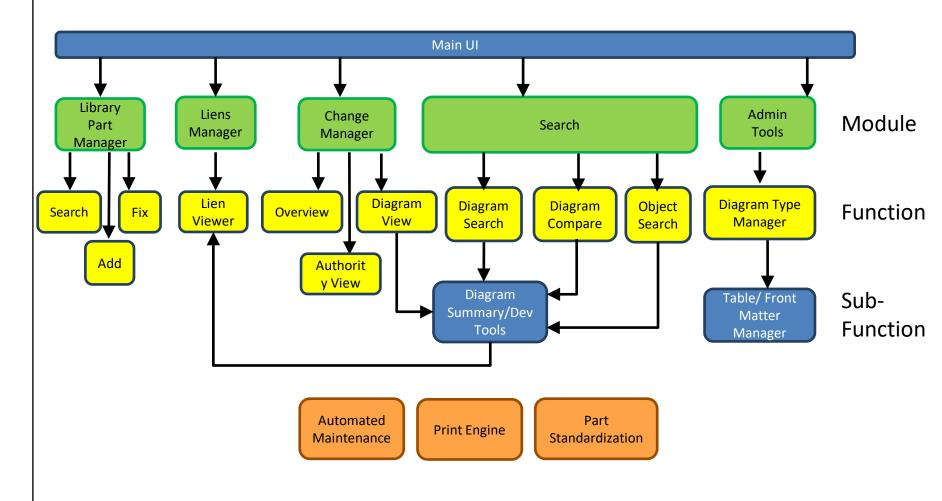


GENERAL DYNAMICS
Bath Iron Works



# Technical Approach: User Interface Overview







#### **Status**



The project was successfully completed and project goals were met

#### 7 Phase I

 All Phase I tasks completed and project received "Go Recommendation." Build decision made and BIW with sub-contractor assist to develop

#### 7 Phase II

- Due to performance concerns, sub-contractor contract terminated and BIW completed remaining project development and testing activities
- o BIW internal team successfully developed, tested, and delivered ADDM system
- Positive Business Case ROI realized with additional use cases identified for future expansion
- Additional development to support implementation is required

#### **Conclusions**



- Advanced Diagram Development and Management project provided valuable insight into BIW's current processes and procedures
- Architecture and process review allowed for better integration with internal systems such as Manufacturing Support Tools project/implementation
- Software is expected to provide significant benefits upon implementation with additional opportunities for expansion
- There is business support for implementation and additional resources required for a successful launch and adoption

#### **Contact Information**



Executive Director Marty Ryan (864) 646-4512 marty.ryan@ati.org

Deputy Director
Bobby Mashburn
(843) 760-3499
robert.mashburn@ati.org

Technical Director
George Caramico
(843) 760-3573
george.caramico@ati.org

https://nsam.ati.org





